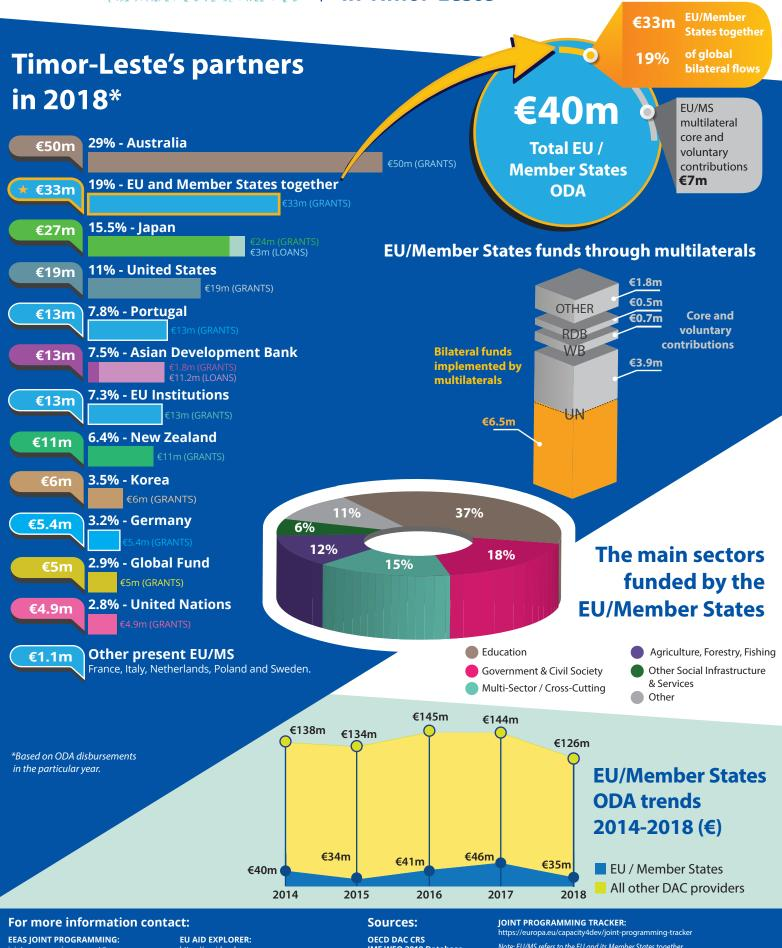


Mapping Team Europe Financial Contributions in Timor-Leste





joint-programming-support@eeas.europa.eu

DEVCO JOINT PROGRAMMING:

https://euaidexplorer.ec.europa.eu

NEAR JOINT PROGRAMMING

OECD DAC CRS IMF WEO 2018 Database

Exchange rate: \$1 = €0.8473 (OECD exchange rate for 2018)

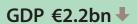
Note: EU/MS refers to the EU and its Member States together.

Differences between figures for total EU/MS ODA and ODA trends are due to use of different OECD data sources (with higher level of granularity in 2018). RDBs = Regional Development Banks.



Investing in Sustainable Development in Timor-Leste





GDP per capita Fiscal position

€1,725 +* -7.8%

Population 1.27m

Poverty head count ratio at national poverty line 41.8% 45.8% Multidimensional poverty **GINI** index 28.7

Human Development Index (UN)

0.63 Index Ranking (of 189 countries) 131

Lower Middle Income Country (World Bank classification) Least Developed Country (UN classification)

Trade figures (% of GDP)

Imports of goods 23.8 Exports of goods 1.0

Imports of services 17.3 1

Exports of services 3.8

Ease of doing business

index

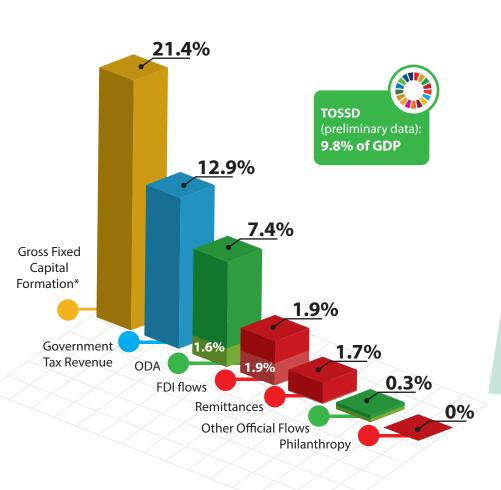
Index 39.4

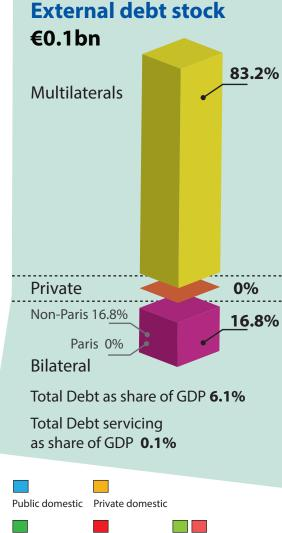
Ranking

(of 190 countries) 181

* Compared to average of previous years

Financing for Development as % share of GDP





For more information contact:

EuropeAid-FINANCING-FOR-SUSTAINABLE-DEVELOPMENT@ec.europa.eu

Exchange rate: \$1 = €0.8473

Sources:

OECD DAC CRS, World Bank WDI UNDP, EDGAR, JRC, World Bank Remittances database, Eurostat and IMF External Debt Statistics

Note: EU/MS refers to the EU and Member States together For more information on TOSSD: www.tossd.org *Measure of total investment in the domestic economy (overlap with FDI possible) Paris refers to debts to the Paris Club of creditors (22 countries)















Public

international





Private

international





EU/MS shares

