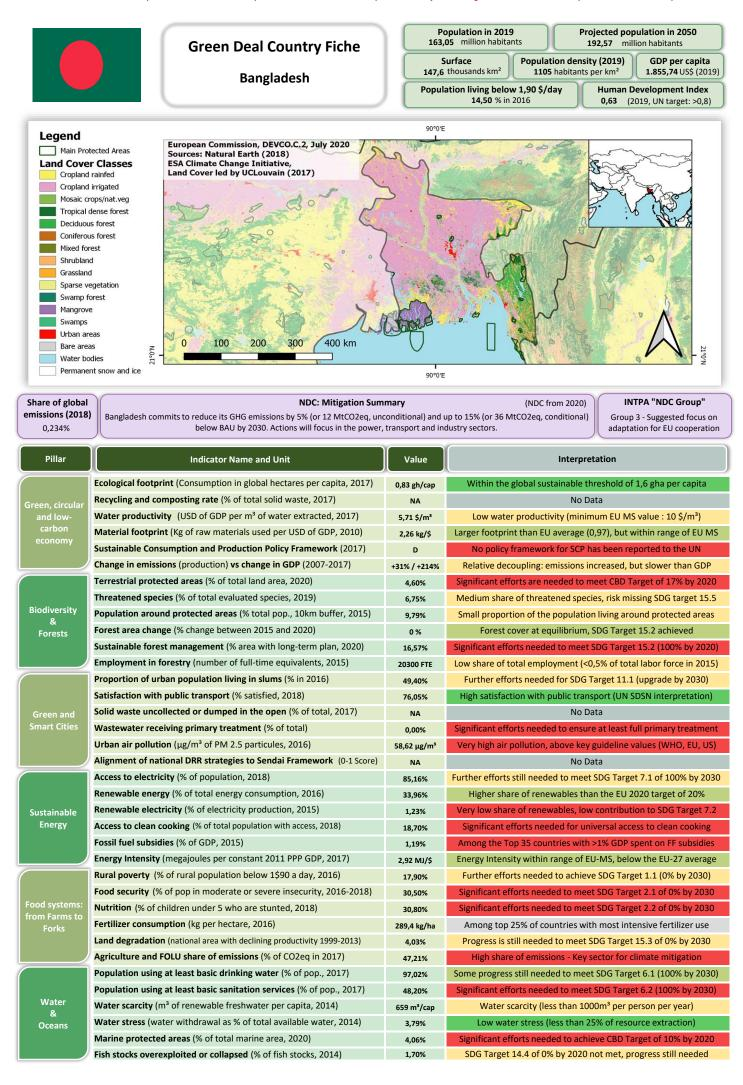
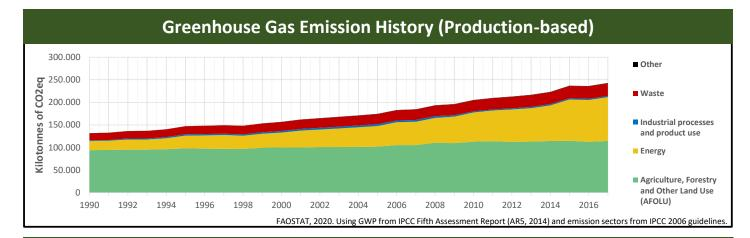
DISCLAIMER: This document is a draft provided for information only. The document is under development and subject to change. The final version will be published as soon as adopted on the link below.

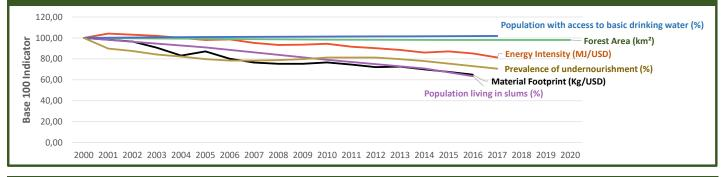


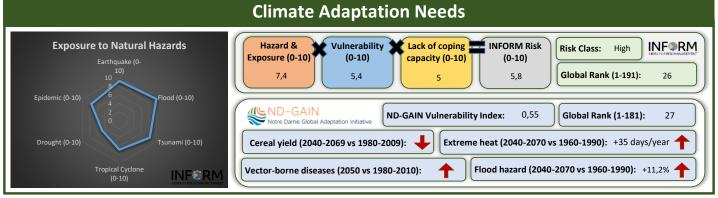
INTPA F2, 2021. For internal use only. Updates, explanatory note and sources can be found at: https://europa.eu/capacity4dev/public-environment-climate/wiki/green-deal-country-fiches

DISCLAIMER: This document is a draft provided for information only. The document is under development and subject to change. The final version will be published as soon as adopted on the link below.



Historic Trends of selected indicators per Green Deal Pillar (Base 100)







49.9

World Average

Agriculture

Water Resources

54

134

0.0

Regional Average





- Significant challenges remain
- Major challenges remain
- Information unavailable

INTPA F2, 2021. For internal use only. Updates, explanatory note and sources can be found at: https://europa.eu/capacity4dev/public-environment-climate/wiki/green-deal-country-fiches