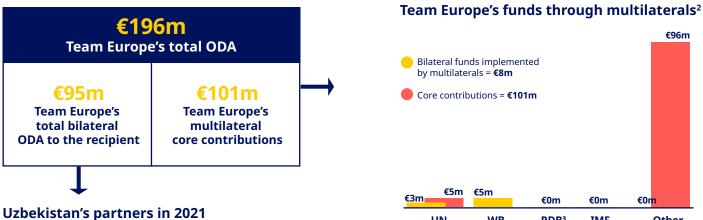


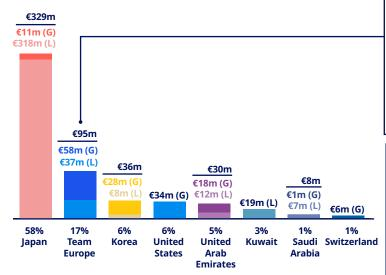
Team Europe's Official Development Assistance to Uzbekistan - 2021

#GLOBALGATEWAY #TEAMEUROPE



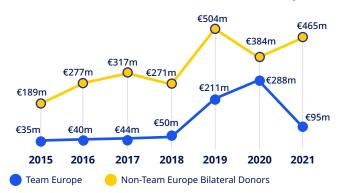
Based on bilateral ODA disbursements of Team Europe and the top 10 individual donors.

(G=Grants, L=Loans, E=Equity Investment)



*Sweden, Finland, Italy, Ireland, Belgium, Netherlands, Hungary, Poland, Austria, Slovak Republic, Spain, Luxembourg, Estonia, Portugal, Slovenia, Romania, Czech Republic, Malta and Lithuania.

Bilateral ODA trends 2015-2021 (constant prices)



For more information contact:

DG International Partnerships:

n External Action Service PROGRAMMING@eeas.eu

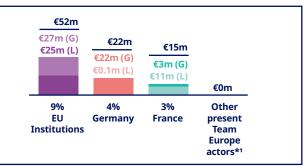
Europe Initiative and Joint Program //europa.eu/capacity4dev/tei-jp-tracke

On ODA targeting climate change: Percentage shares refer to the part o he total ODA volume which has been screened for these markers. Activities

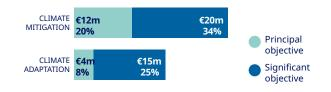
nge rate: \$1 = €0.8456 (OECD-DAC exchange rate for 2021)

IIN WR TMF Other

Potential differences between totals and the apparent sum of individual amounts are due to rounding.







Main sectors funded by Team Europe

