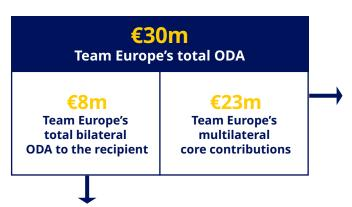




Team Europe's Official Development Assistance to Belize - 2021

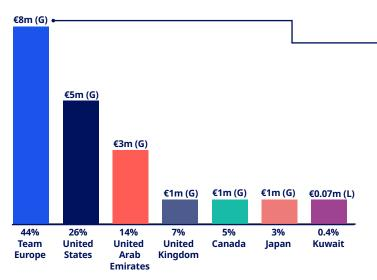
#GLOBALGATEWAY #TEAMEUROPE



Belize's partners in 2021

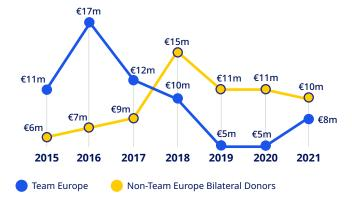
Based on bilateral ODA disbursements of Team Europe and the top 10 individual donors.


(G=Grants, L=Loans, E=Equity Investment)



*Romania, Austria, Italy and Malta.

Bilateral ODA trends 2015-2021 (constant prices)





DG International Partnerships:

DG Neighbourhood and Enlargement Negotiatio

n External Action Service PROGRAMMING@eeas.eu

Europe Initiative and Joint Programm //europa.eu/capacity4dev/tei-jp-tracker/

epenenes to the EU and its Member States, including their Int finance institutions and implementing agencies, as well as EIB and EBRD does not provide ODA).

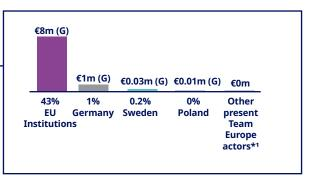
h multilateral organisations over which the donor reta on decisions regarding disposal of the funds; such flo ked for a specific country, project, region, sector or th

€20m Bilateral funds implemented by multilaterals = €6m Core contributions = €23m €6m

Team Europe's funds through multilaterals²



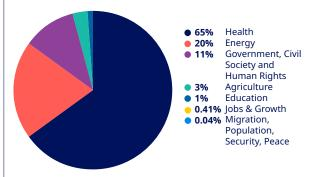
Potential differences between totals and the apparent sum of individual amounts are due to rounding.



Team Europe's ODA targeting climate change⁴



Main sectors funded by Team Europe



On ODA targeting climate change: Percentage shares refer to the part of he total ODA volume which has been screened for these markers. Activities

ce: OECD.Stat: DAC 2a and CRS

Exchange rate: \$1 = €0.8456 (OECD-DAC exchange rate for 2021)