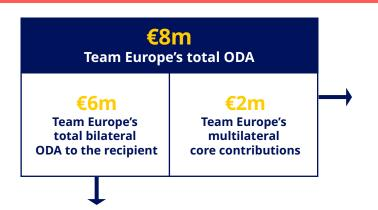


. *

Team Europe's Official Development Assistance to Suriname - 2021

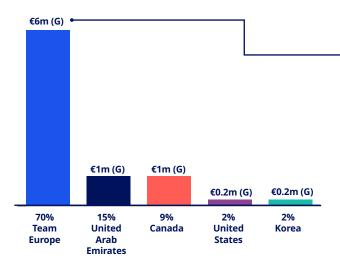
#GLOBALGATEWAY #TEAMEUROPE



Suriname's partners in 2021

Based on bilateral ODA disbursements of Team Europe and the top 10 individual donors.

(G=Grants, L=Loans, E=Equity Investment)



*Germany, Romania, Ireland and Malta.

Bilateral ODA trends 2015-2021 (constant prices)



Team Europe 💫 🦲 Non-Team Europe Bilateral Donors

For more information contact:

DG International Partnerships:

DG Neighbourhood and Enlargement Negotiation

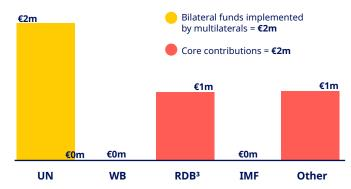
European External Action Service

EUROPEAN External Action Service: ECO-FIIC-PROGRAMMING@eeas.euro

Team Europe Initiative and Joint Programming Track https://europa.eu/capacity4dev/tei-jp-tracker/ eam Europe refers to the EU and its Member States, including their velopment finance institutions and implementing agencies, as well as EIB and IRD (note: EBRD does not provide ODA).

The graph presents Team Europe's total use of the multilateral system, i.e. both heir multilateral aid ("Core contributions to") and their bilateral aid channelled hrough ("Contributions through") multilateral organisations. "Core contributions o" are resources transferred to multilateral organisations that the governing oards of these organisations have the unqualified right to allocate as they see fit within the limits prescribed by the organisation's mandate. Bilateral funds mplemented by multilaterals ("Contributions through") are resources channelled hrough multilateral organisations over which the donor retains some degree of ontrol on decisions regarding disposal of the funds; such flows may be armarked for a specific country, project, region, sector or theme.

Team Europe's funds through multilaterals²



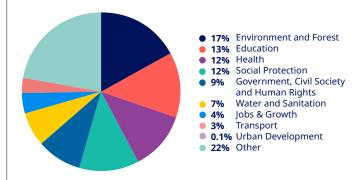
Potential differences between totals and the apparent sum of individual amounts are due to rounding.







Main sectors funded by Team Europe



³ RDBs = Regional Development Ban

⁴ On ODA targeting climate change: Percentage shares refer to the part of the total ODA volume which has been screened for these markers. Activities can target climate mitigation and climate adaptation at the same time, hence the respective figures cannot be added up without double-counting.

Source: OECD.Stat: DAC 2a and CRS

Exchange rate: \$1 = €0.8456 (OECD-DAC exchange rate for 2021)