




Team Europe's Official Development Assistance to Djibouti - 2021

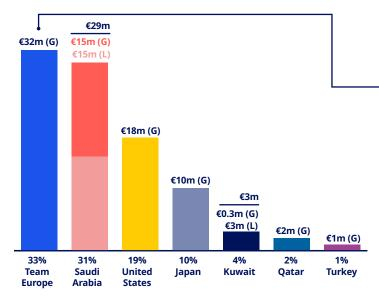
#GLOBALGATEWAY #TEAMEUROPE



Djibouti's partners in 2021

Based on bilateral ODA disbursements of Team Europe and the top 10 individual donors.

(G=Grants, L=Loans, E=Equity Investment)



*Italy, Germany, Finland, Malta and Spain.

Bilateral ODA trends 2015-2021 (constant prices)



For more information contact:

DG International Partnerships:

DG Neighbourhood and Enlargement Negotiation

European External Action Service: ECO-FIIC-PROGRAMMING@eeas.europa.

ECO-FIIC-PROGRAMMING@eeas.europa

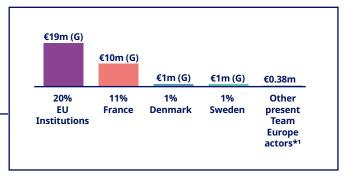
Team Europe Initiative and Joint Programming Track https://europa.eu/capacity4dev/tei-jp-tracker/ earn burdpe felers to the EO and its memoer states, including their velopment finance institutions and implementing agencies, as well as EIB and RD (note: EBRD does not provide ODA).

² The graph presents Team Europe's total use of the multilateral system, i.e. both their multilateral aid ("Core contributions to") and their bilateral aid channelled through ("Cortibutions through") multilateral organisations. "Core contributions to" are resources transferred to multilateral organisations that the governing boards of these organisations have the unqualified right to allocate as they see fit within the limits prescribed by the organisation's mandate. Bilateral funds implemented by multilaterals ("Contributions through") are resources channelled through multilateral organisation's mandate. Bilateral funds earmarked for a specific country unriter vehich the donor retains some degree of control on decisions regarding disposal of the funds; such flows may be earmarked for a specific country unriter region, settor or theme.

Team Europe's funds through multilaterals²



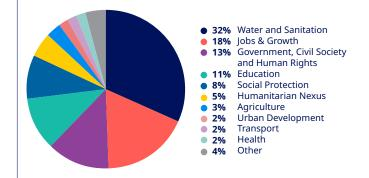
Potential differences between totals and the apparent sum of individual amounts are due to rounding.







Main sectors funded by Team Europe



³ RDBs = Regional Development Bar

On ODA targeting climate change: Percentage shares refer to the part of the total ODA volume which has been screened for these markers. Activities can target climate mitigation and climate adaptation at the same time, hence the respective figures cannot be added up without double-counting.

Source: OECD.Stat: DAC 2a and CRS

Exchange rate: \$1 = €0.8456 (OECD-DAC exchange rate for 2021)