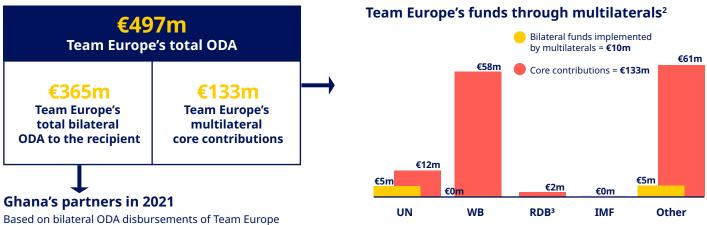




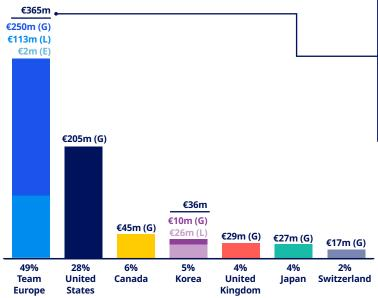
Team Europe's Official Development Assistance to Ghana - 2021

#GLOBALGATEWAY #TEAMEUROPE



and the top 10 individual donors.

(G=Grants, L=Loans, E=Equity Investment)



*Netherlands, Sweden, Hungary, Austria, Italy, Greece, Belgium, Finland, Estonia, Spain, Malta, Czech Republic, Poland, Ireland, Slovenia, Luxembourg, Slovak Republic, Lithuania and Romania.

Bilateral ODA trends 2015-2021 (constant prices)



For more information contact:

DG International Partnerships:

DG Neighbourhood and Enlargement Negotiatio

n External Action Service PROGRAMMING@eeas.eu

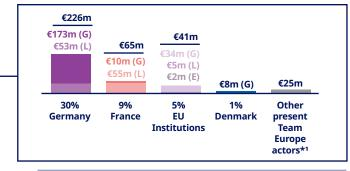
Europe Initiative and Joint Programm //europa.eu/capacity4dev/tei-jp-tracker/

s and implementing agencies, as well as EIB and ride ODA).

ganisations over which the donor reta jarding disposal of the funds; such flo c country, project, region, sector or th



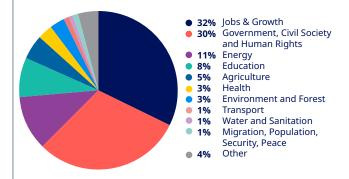
Potential differences between totals and the apparent sum of individual amounts are due to rounding.



Team Europe's ODA targeting climate change⁴



Main sectors funded by Team Europe



On ODA targeting climate change: Percentage shares refer to the part of the total ODA volume which has been screened for these markers. Activities

ce: OECD.Stat: DAC 2a and CRS

Exchange rate: \$1 = €0.8456 (OECD-DAC exchange rate for 2021)