


Team Europe's Official Development Assistance to Nigeria - 2021

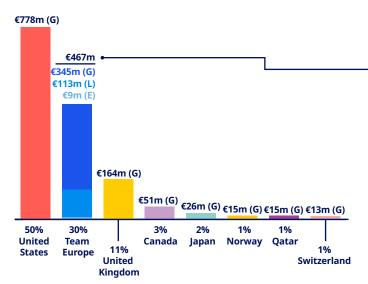
#GLOBALGATEWAY #TEAMEUROPE



Nigeria's partners in 2021

Based on bilateral ODA disbursements of Team Europe and the top 10 individual donors.

(G=Grants, L=Loans, E=Equity Investment)



*Netherlands, Belgium, Poland, Italy, Hungary, Ireland, Denmark, Slovenia, Spain, Austria, Luxembourg, Czech Republic, Lithuania, Finland, Romania, Estonia, Portugal and Slovak Republic.

Bilateral ODA trends 2015-2021 (constant prices)



For more information contact:

DG International Partnerships:

DG Neighbourhood and Enlargement Negotiation

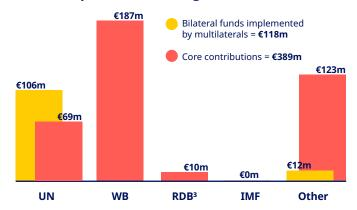
European External Action Service: ECO-FIIC-PROGRAMMING@eeas.euro

Team Europe Initiative and Joint Programming Trac https://europa.eu/capacity4dev/tei-jp-tracker/ Team Europe refers to the EU and its Member States, including their levelopment finance institutions and implementing agencies, as well as EIB and BRD (note: EBRD does not provide ODA).

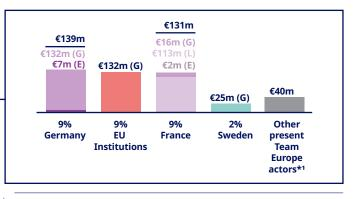
The graph presents Team Europe's total use of the multilateral system, i.e. both heir multilateral aid ("Core contributions to") and their bilateral aid channelled hrough ("Contributions through") multilateral organisations. "Core contributions or are resources transferred to multilateral organisations that the governing ooards of these organisations have the unqualified right to allocate as they see fil within the limits prescribed by the organisations' mandate. Bilateral funds and the limits prescribed by the organisation's mandate. Bilateral funds

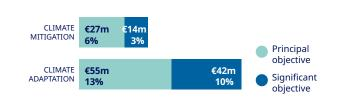
hrough multilateral organisations over which the donor retains some degree of ontrol on decisions regarding disposal of the funds; such flows may be armarked for a specific <u>country</u>, <u>project</u>, <u>region</u>, <u>sector or theme</u>.

Team Europe's funds through multilaterals²



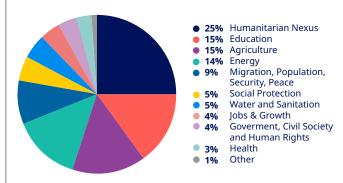






Team Europe's ODA targeting climate change⁴

Main sectors funded by Team Europe



³ RDBs = Regional Development Banl

⁴ On ODA targeting climate change: Percentage shares refer to the part of the total ODA volume which has been screened for these markers. Activities can target climate mitigation and climate adaptation at the same time, hence the respective figures cannot be added up without double-counting.

Source: OECD.Stat: DAC 2a and CRS

Exchange rate: \$1 = €0.8456 (OECD-DAC exchange rate for 2021)