




Team Europe's Official Development Assistance to South Africa - 2021

#GLOBALGATEWAY #TEAMEUROPE



South Africa's partners in 2021

Based on bilateral ODA disbursements of Team Europe and the top 10 individual donors.

(G=Grants, L=Loans, E=Equity Investment)



*Ireland, Finland, Hungary, Denmark, Italy, Portugal, Czech Republic, Austria, Luxembourg, Poland, Spain, Lithuania, Malta and Romania.



Bilateral ODA trends 2015-2021 (constant prices)

For more information contact:

DG International Partnerships:

DG Neighbourhood and Enlargement Negotiation

European External Action Service: ECO-FIIC-PROGRAMMING@eeas.europ

ECO-FIIC-PROGRAMMING@eeas.europa

Team Europe Initiative and Joint Programming Tracket https://europa.eu/capacity4dev/tei-jp-tracker/

am Europe refers to the EU and its Member States, including their elopment finance institutions and implementing agencies, as well as EIB and D (note: EBRD does not provide ODA).

² The graph presents Team Europe's total use of the multilateral system, i.e. both their multilateral aid ("Core contributions to") and their bilateral aid channelled through ("Contributions through") multilateral organisations. "Core contributions to" are resources transferred to multilateral organisations that the governing

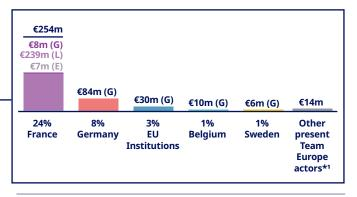
boards of these organisations have the unqualified right to allocate as they see hit within the limits prescribed by the organisation's mandate. Bilateral funds implemented by multilaterals ("Contributions through") are resources channelled through multilateral organisations over which the donor retains some degree of

earmarked for a specific country, project, region, sector or theme.

Team Europe's funds through multilaterals²

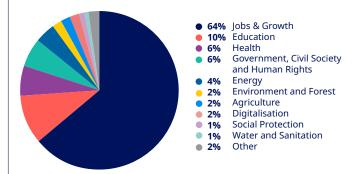


Potential differences between totals and the apparent sum of individual amounts are due to rounding.





Main sectors funded by Team Europe



³ RDBs = Regional Development Bar

⁴ On ODA targeting climate change: Percentage shares refer to the part of the total ODA volume which has been screened for these markers. Activities can target climate mitigation and climate adaptation at the same time, hence the respective figures cannot be added up without double-counting.

Source: OECD.Stat: DAC 2a and CRS

Exchange rate: 1 = 0.8456 (OECD-DAC exchange rate for 2021)