


Team Europe's Official Development Assistance to Morocco - 2021

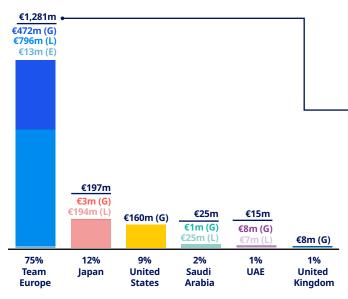
#GLOBALGATEWAY #TEAMEUROPE



Morocco's partners in 2021

Based on bilateral ODA disbursements of Team Europe and the top 10 individual donors.

(G=Grants, L=Loans, E=Equity Investment)



*Italy, Hungary, Denmark, Czech Republic, Sweden, Austria, Netherlands, Poland, Portugal, Finland, Romania, Bulgaria and Lithuania.

Bilateral ODA trends 2015-2021 (constant prices)



For more information contact:

DG International Partnerships:

DG Neighbourhood and Enlargement Negotiation

European External Action Service: ECO-FIIC-PROGRAMMING@eeas.europ

Team Europe Initiative and Joint Programming Track https://europa.eu/capacity4dev/tei-jp-tracker/ Team Europe refers to the EU and its Member States, including their levelopment finance institutions and implementing agencies, as well as EIB and BRD (note: EBRD does not provide ODA).

The graph presents Team Europe's total use of the multilateral system, i.e. both neir multilateral aid ("Core contributions to") and their bilateral aid channelled rrough ("Contributions through") multilateral organisations. "Core contributions or are resources transferred to multilateral organisations that the governing oards of these organisations have the unqualified right to allocate as they see fi within the limits orescribed by the organisations."

plemented by multilaterals ("Contributions through") are resources channelled rough multilateral organisations over which the donor retains some degree of ntrol on decisions regarding disposal of the funds; such flows may be rmarked for a specific country, project, region, sector or theme.

Team Europe's funds through multilaterals²



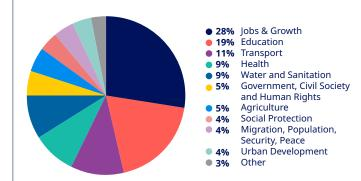
Potential differences between totals and the apparent sum of individual amounts are due to rounding.





Team Europe's ODA targeting climate change⁴

Main sectors funded by Team Europe



³ RDBs = Regional Development Bank

⁴ On ODA targeting climate change: Percentage shares refer to the part of the total ODA volume which has been screened for these markers. Activities can target climate mitigation and climate adaptation at the same time, hence the respective figures cannot be added up without double-counting.

Source: OECD.Stat: DAC 2a and CRS

Exchange rate: \$1 = €0.8456 (OECD-DAC exchange rate for 2021)